Prof. Dr.-Ing. Stefan Deßloch AG Heterogene Informationssysteme Geb. 36, Raum 329 Tel. 0631/205 3275 dessloch@informatik.uni-kl.de



Chapter 17 Information Integration

contributions by Jürgen Göres



Middleware for Heterogenous and Distributed Information Systems - WS06/07

Outline

- Information Integration Challenges
 - Distribution
 - Autonomy
 - Heterogeneity
- Schema Matching
 - Classification of Approaches
 - Example: Cupid
- Multidatabase Languages
 - SchemaSQL
 - FIRA/FISQL
- Integration Planning
 - Clic
- Dynamic Information Integration Paladin
- Change Impact Analysis Caro



Integration Challenges

- Goal of Information Integration:
 Provide a homogeneous, integrated view on multiple, distributed, autonomous and heterogeneous data sources.
- Three fundamental challenges:
 - Distribution
 - Autonomy
 - Heterogeneity
- Orthogonal, but interrelated
- Techniques to handle distribution discussed in previous chapters

3

In this chapter we focus on resolving heterogeneity



Middleware for Heterogenous and Distributed Information Systems -WS06/07

Distribution

- Physical distribution
 - Data located on (geographically) separated systems
 - Challenges:
 - Addressing data across the globe (URLs)
 - Accessing data in different schemas (Multi-database languages, federated database systems)
 - Optimizing distributed queries (no topic of this lecture)
- Logical distribution
 - Several possible storage locations for a given data item
 - Caused by (partial) redundancy due to overlapping intension of schema elements
 - Challenges:
 - Maintaining consistency among redundant data
 - Provide metadata to enable data localization
 - Detect and resolve duplicates
 - Detect and resolve data inconsistencies and conflicts

} Data Cleaning

- Physical and logical distribution are orthogonal:
 - Data can be logically distributed and physically on the same system (and vice versa)



Autonomy

- Design Autonomy
 - Administrators of data sources can freely decide in which way they model data
 - Data model, formats, units, ...
 - Leads to heterogeneity among sources
- Interface Autonomy
 - Freedom to decide how technical access is provided
 - Protocols (HTTP, JDBC, SOAP, ...), supported query languages (SQL, XQuery, ...)

5

- Access Autonomy
 - Freedom to decide whom to allow access to what data
 - Mode of Authentication (Certificates, Username/Password)
 - Authorization (boolean, R/W, Access Control Lists, ...)
- Judicial Autonomy
 - Freedom to prohibit integration of data by others
 - Intellectual property (IP) issues
- ⇒ Autonomy is the major cause of integration problems



Middleware for Heterogenous and Distributed Information Systems -WS06/07

Prof. Dr.-Ing. Stefan Deßloch AG Heterogene Informationssysteme Geb. 36, Raum 329 Tel. 0631/205 3275 dessloch@informatik.uni-kl.de



Forms of Heterogeneity



Heterogeneity

- Translated from [LeNa07]:
 - "Two information systems that do not provide the exact same methods, models and structures to access their data are called heterogeneous."
- Causes for heterogeneity among IS:
 - Specific requirements
 - Independent development
 - Developer preferences
 - ..
 - ⇒ All aspects result from autonomy
- Heterogeneity of metadata and data
- Two main approaches:
 - Try to resolve heterogeneity when needed
 - Enforce homogeneity/limit heterogeneity by establishing standards (not in this lecture)
 - No real solution to the problem
 - Only creates "spheres of homogeneity", any participants that have existing systems or requirements not conforming to the standards have to resolve heterogeneity locally

7



Middleware for Heterogenous and Distributed Information Systems -WS06/07

Technical Heterogeneity

- Refers to differences in the options to access data, e.g.
 - communication protocols (HTTP, SOAP, ...)
 - Exchange formats (binary, text, XML, ...)
 - APIs (JDBC, ODBC, proprietary)
 - Query mechanism
 - Forms, canned queries
 - Query languages
 - Query language
 - SQL, XQuery, ...



Data Model Heterogeneity

- Caused by the use of different data models among data sources
 - hierarchical, relational, XML, ...
- Data models can have different expressiveness, e.g. support of
 - Inheritance
 - Types and degree of associations between entities/application concepts
 - Multi-valued attributes
 - Different atomic data types
- Mapping from semantically richer to poorer models in general results in a loss of information

9

- Approaches to bridge data model heterogeneity
 - SQL/XML (Chapter 13)
 - Wrappers/Mediators (Chapter 9)



Middleware for Heterogenous and Distributed Information Systems -WS06/07

Syntactic Heterogeneity

- Differences in the representation of identical facts
 - Binary representations (little/big endian, number formats)
 - Encodings (ASCII, ISO-8859-1, EBCDIC, Unicode, ...)
 - Separators (Tab-delimited vs. CSV)
 - Textual representation
- Not to be mixed up with semantic heterogeneity!
- Usually easy to resolve (if used consistently)
- Examples:
 - "20070201" vs. "Februar 1st, 2007" vs. "02-01-07"
 - "123.45" vs. "1.2345x10²"
- Data Fusion



Middleware for Heterogenous and Distributed Information Systems -WS06/07

10

Structural Heterogeneity

- Caused by modeling identical application concepts differently using the same elements in the same data model
- Example denormalized relational schema

Employee

EmpNo	Name	DoB	DeptNo
4711	Bob	1978-03-20	11
0815	Jane	1975-11-05	7
1234	Joe	1954-05-26	11

Department

•		
<u>DeptNo</u>	Name	
7	Sales	
11	Accounting	

EmpDept

	<u>EmpNo</u>	Name	DoB	Deptname	DeptNo
\square	4711	Bob	1978-03-20	Accounting	11
─ /	0815	Jane	1975-11-05	Sales	7
	1234	Joe	1954-05-26	Accounting	11

Easily resolved using relational operators:

SELECT e.EmpNo, e.Name, e.DoB, d.name as deptname, d.deptno FROM Employee e, Department d WHERE e.deptno = d.deptno

11



Middleware for Heterogenous and Distributed Information Systems -WS06/07

Structural Heterogeneity (cont.)

Example: inverted hierarchy

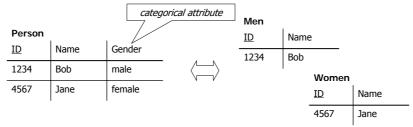
Easily resolved using XQuery

```
<bib> {
    for $a in distinct-values(doc("BookAuthor.xml")//author/@name)
    return <author name="{$a}"> {
        for $b in doc("BookAuthor.xml")//book
        where $b/author/@name = $a
        return <book title="{$b/@title}"/>
        } </author>
} </bib>
```

© Prof. Dr.-Ing. Stefan Deßloch

Schematic Heterogeneity

- Often considered a special case of structural heterogeneity
- Caused by modeling identical application concepts using different data model concepts of the same data model
- Example: attribute value relation name conflict



- Problems of this kind cannot be resolved generically with SQL
 - How to handle an unknown/variable number of values for categorical attributes?

13

Multi-database languages



Middleware for Heterogenous and Distributed Information Systems -WS06/07

Semantic Heterogeneity

- "Semantics" = interpretation of data and metadata
- Different representation of identical application concepts, (e.g. synonyms)
- Identical representation of different application concepts (e.g. homonyms)
 - e.g. Lotus (the car) vs. Lotus (the flower)
- Ambiguities unclear whether two elements refer to the same concept (are synonyms) or refer to broader/narrower terms (hypernyms)
 - hypernym or synonym?
 - car (motor) vehicle
 - person employee
 - product item
 - decision depending on context
- Perhaps the biggest challenge in II
- Resolving semantic heterogeneity is a prerequisite for many integration tasks
- Many attempts to automate
- Schema Matching



Bridging/Resolving Heterogeneity

- Real-world integration scenarios suffer from all kinds of heterogeneity
- Techniques and concepts already discussed in previous chapters and the primary issues they address:
 - Wrappers (data model heterogeneity, technical heterogeneity, syntactic heterogeneity)
 - Garlic (technical heterogeneity, structural heterogeneity, distribution)
 - SQL/XML (data model heterogeneity)
 - DB Gateways (technical heterogeneity)
 - ETL tools (structural heterogeneity, technical heterogeneity, syntactic heterogeneity)
 - ⇒ focus on data access/transformation infrastructure (i.e., as a runtime platform)
- Further techniques discussed in this chapter
 - Schema Matching and Integration (semantic heterogeneity, structural heterogeneity)
 - Multi-database languages (schematic heterogeneity, technical heterogeneity, distribution)
 - [Data Cleaning/Fusion (syntactic heterogeneity, semantic heterogeneity (in data))]

15

⇒ focus on integration planning, resolving schematic heterogeneity



Middleware for Heterogenous and Distributed Information Systems -WS06/07

Information Integration Tasks

- Information integration subsumes numerous tasks (and has numerous names for most of them...):
 - 1. Schema Merging/Schema Integration
 - 2. Design of the integrated target schema
 - 3. Schema Matching/Schema Mapping
 - Integration Planning/Schema Mapping/Schema Integration/Mapping Generation/Mapping Interpretation
 - 5. Data Cleaning
 - 6. Data Fusion/Record Matching/Entity Resolution/Instance Disambiguation
 - 7. Wrapping/Data model transformation



Information Integration Phases [Gö05b]

- Analysis Determine the requirements on the integrated schema:
 - Desired data model, integration strategy (virtual or materialized)
 - Relevant data (which application concepts should be present)
- Discovery Find/identify relevant data sources
 - In classical scenarios sources are often known implicitly
 - Challenging aspect of → Dynamic information integration
- Planning Resolve heterogeneity
 - Technical heterogeneity (enable access to sources)
 - Semantic heterogeneity → Schema Matching
 - Data model, structural and schematic heterogeneity
 - → develop data transformation specification (integration plan)
- Deployment
 - Set up integration plan in a runtime environment that provides the integrated data

17

- e.g., federated DBMS, data warehouse, stylesheets, scripts
- Runtime
 - React to changes in the data sources/requirements



Middleware for Heterogenous and Distributed Information Systems -WS06/07

Information Integration Approaches

- Bottom-up design
 - Used to completely integrate a well-known set of data sources
 - Assumes that changes of the number and properties of the data sources are rare
 - Integrated schema is created based on the data sources (→ Schema Merging)
 - No distinguished discovery and analysis phases
 - Common in enterprise integration scenarios
- Top-down design
 - Used when the available data sources are not known a priori
 - The number and properties of candidate data sources for integration are changing constantly
 - Integrated schema is designed independently from the sources, based only on the application requirements
 - Analysis phase precedes discovery phase
 - → Dynamic Information Integration
- Hybrid design
 - Selection of data sources based on requirements
 - Design of integrated schema influenced by requirements and data source schemas
 - Analysis and discovery are intertwined



Prof. Dr.-Ing. Stefan Deßloch AG Heterogene Informationssysteme Geb. 36, Raum 329 Tel. 0631/205 3275 dessloch@informatik.uni-kl.de



Schema Matching



Middleware for Heterogenous and Distributed Information Systems - WS06/07

Schema Matching

- Goal: Identify semantically related elements across different schemas
- Schema element: table, column, element, attribute, class, etc.
- Result: set of matches or (value) correspondences (a mapping)
- Essential preparation step for most subsequent integration tasks
- Different expressiveness of correspondences
 - Match Degree (also: local cardinality)
 - 1:1 semantic relationship of one element of schema A with one element of schema B
 - 1:n semantic relationship of one element of schema A with a set of elements of schema B
 - n:m semantic relationship between sets of elements from schemas A and B
 - Match Semantics
 - Basic matches do not carry additional semantics, they only indicate "some relationship"
 - Advanced matches can indicate abstraction concepts (inheritance, composition, etc.) or functions (e.g., "A is equivalent to the sum of B_1 and B_2 ")
- "Higher order" correspondences
 - Connect different types of schema elements (e.g. a department table corresponding to a department attribute)
 - Connect metadata with data (e.g., categorical attributes)
- Does not refer to the relationship between the instances of the matched concepts (e.g. instances are identical/subsumed/disjoint/overlap)



Schema Matching - Terminology Disambiguation

- Mapping
 - A set of correspondences between two schemas
 - The process of creating a set of correspondences (→ schema matching, see below)
 - But also
 - A function or transformation describing how data is transformed (→ Integration plan)
 - The process to create a function/transformation (→ Integration planning)

21

- Schema Matching
 - The process of obtaining a mapping
 - An automatic process to obtain a mapping



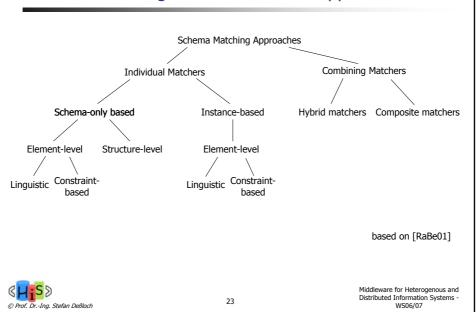
Middleware for Heterogenous and Distributed Information Systems -WS06/07

Schema Matching – Challenges

- Identification of matches difficult
 - Very large schemas (10²-10³ relations, 10³-10⁴ attributes)
 - Complex schemas
 - Initially unknown and undocumented schemas
 - Ambiguities (Synonyms, Hypernyms, Abbreviations, ...)
 - Foreign languages
 - Cryptic identifiers
- Time-consuming and expensive
 - Element-wise "comparing" a schema A with n elements with a schema B with m elements requires n·m/2 comparisons
 - For $n \approx m$: $O(n^2)$
 - Even higher complexity if sets of elements are compared (O(2²ⁿ)), e.g. to obtain 1:n/n:m matches → practical approaches limit sets to a maximum size k
- → Numerous approaches to automate schema matching
 - Error-prone (false-positives and false-negatives)
 - At best semi-automatic (for good results, domain experts must review, amend and revise matches)
 - → Used as a preparation step for a human domain expert to reduce search space

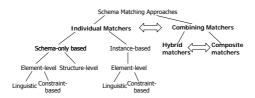


Schema Matching – Classification of Approaches



Individual vs. Combining Matchers

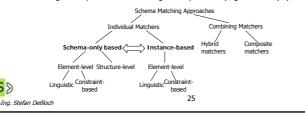
- Individual matchers exploit only one kind of information for identifying matches
- Combining matchers use several:
 - Hybrid:
 - Different approaches "hard-wired" into one (parameterizable) component to create a single mapping between the schemas
 - Reuse of individual elements in combination with other matchers or extension with new concepts and approaches to matching is difficult
 - Composite
 - Retroactively combine mappings from different (individual and combining) matchers
 - Common methods: (weighted) average, max, min





Schema-only vs. instance-based matching

- Schema-only techniques operate solely on metadata:
 - table/column/element/attribute/... identifiers and comments or annotations
 - data types
 - constraints
 - element structuring
- Instance-based techniques also consider properties of the data
 - Can only be used among data sources
 - In order to use with target schema, sample data can be provided
 - Uses statistical information on data values
 - Actual value ranges of attribute values (e.g., ints in the interval [0,120])
 - Enumeration of values actually present in the data
 - Histograms (Number of occurrences of individual attribute values)
 - \bullet Regular expressions describing value patterns (e.g. [0..9]{5} for German zip codes)



Middleware for Heterogenous and Distributed Information Systems -WS06/07

Linguistic Matching – String Similarity

- String distance or similarity measures [CRF03]
- Based on the lexical similarity of schema element identifiers
- Often used after applying string preprocessing techniques
 - Tokenization: split identifiers based on case, punctuation, etc.
 - Stemming: reduce identifiers to word stem (e.g. "computer" → "comput")
 Note: Stemming algorithms are language-dependent (for English: Porter's algorithm)
 - Stopword elimination
- Edit-distance-like functions, e.g.
 - Levenshtein distance:
 - Count the number of edit operations (insert, modify, delete) to turn string a into string b
 - Example: kitten sitting
 - → 2 replacements, 1 insertion LevenshteinDist("kitten","sitting") = 3
 - Weighting of operations possible (e.g. replace more expensive than delete)
 - Normalization to interval [0,1] by dividing result through max(length(String A), length(string B))
 - Other measures: Monge-Elkan, Jaro-Winkler, ...



Linguistic Matching – String Similarity (cont.)

- Token-based functions, e.g.
 - Applied on sets of tokens of identifiers
 - Tokenization based on word separators (white space, punctuation, special characters, case)
 - e.g. "Web-of-trust" → {"Web", "of", "trust"}, "CamelCaseIdentifier" → {"Camel", "Case", "Identifier"}
 - Tokenization based on n-grams

 - rokens created by sliding a window of size n over the string e.g. 3-grams for "Information" \rightarrow {"Inf", "nfo", "for", "orm", "rma", "mat", "ati", "tio", "ion"}
 - Jaccard similarity describes the similarity of two sets

JaccardSimilarity
$$(A, B) = \frac{|A \cap B|}{|A \cup B|}$$

- Example:
- ProductPrice \Rightarrow A= {Product, Price}, PriceOfProduct \Rightarrow B = {Price, Product, Of} JaccardSimilarity(A,B) = 2/3

27

- TFIDF (Term frequency/inverse document frequency) methods
 - Measure originally developed for information retrieval
 - Here: document = (tokenized) identifier, term = token
 - ullet Determines a weight $w_s(t)$ for each token t of a string S based on its frequency in the identifier (term frequency, $tf_S(t)$) and the inverse of its frequency in all identifiers (inverse document frequency, idf(t))
 - Idea: Tokens occurring frequently in the string S have a high weight, while tokens occurring in almost every string receive a low weight
 - Basic weight formula: w_s(t) = tf_s(t) · idf(t)



Middleware for Heterogenous and Distributed Information Systems -WS06/07

Linguistic Matching – String Similarity (cont.)

- TFIDF (continued)
 - Many different approaches to calculate tf_S(t) and idf(t)
 - e.g., with $n_{S,V}$ being the number of occurrences of term x in document S, T being the set of all terms in S, N being the total number of documents, and N_t being the number of documents that contain term t (at least once): $n_{S,V}$

 $idf_s(t) = \log_e \left(1 + \frac{N}{N} \right)$ $n_{S,t}$ $tf_s(t) = \max_{i \in T} (n_{S,i})$

- Identifiers can be interpreted as vectors in n-dimensional space (with n being the number of different tokens), with the term weights $w_s(t)$ as vector components/elements
- The similarity between the identifiers is the similarity of the direction (ignoring length) of their respective vectors, i.e., the greater the angle between their vectors, the smaller the similarity
- Applying the cosine on the angle, we normalize the difference in angle to [0,1]: for an angle of 0°, the cosine is 1 (maximum similarity), for an angle of 90° the cosine is 0
- Then the similarity function between two identifiers S_1 and S_2 is defined using the cosine measure

cosine(S₁, S₂) =
$$\frac{\sum_{i=1}^{n} w_{S1} \cdot w_{S2}}{\sqrt{\sum_{i=1}^{n} w_{S1}(t)^{2} \cdot \sqrt{\sum_{i=1}^{n} w_{S2}(t)^{2}}}}$$

- Hybrid approaches
 - use a secondary similarity function to determine similarity between tokens
- Problem of all approaches based on lexical similarity:
 - Lexical similarity does not necessarily indicate semantic similarity! (and v.v.)



Linguistic Matching – Ontology-based approaches

- Use a Dictionary/Thesaurus/Ontology¹ to store knowledge about application domain terms and concepts and their relationships, e.g.
 - Synonymy
 - Hypo/hypernymy, sub/superclasses
 - Aggregation
 - Opposite terms/concepts
- Can contain alternative forms for terms (word stem, abbreviations)
- Distance of two terms within the thesaurus is translated to similarity value
- Can be extended to handle different languages
- Ontologies can be domain-specific or generic and vary in the level of detail
 - Design of a good ontology is a daunting task
 - Depending on their specific point of view and their level of detail, ontologies will often disagree on terms and their relationships, e.g.:
 Is "car" a special type of "vehicle" (hyponym), or are the terms synonyms?

1 These and similar terms are not used consistently throughout the literature.

See e.g. http://www.metamodel.com/article.php?story=20030115211223271 for an attempt at a definition of these terms.

See Prof. Dr. Ing. Stefan DeBloch

Middleware for Heterogenous and Distributed Information Systems -WS06/07

Structural Schema Matching

- Exploit the relationships (structure) among schema elements to improve the quality of matches
- Usually require an initial set of correspondences provided by (non-structural) schema matchers
 - Practical implementations are usually hybrid matchers (although they could be built as combining matchers)
- Examples:
 - Cupid [MBR01]
 - Similarity Flooding [MGR02]



Cupid

- Developed by Microsoft Research [MBR01]
- Hybrid approach:
 - Element-based: linguistic and data type similarity
 - Structure-based: *TreeMatch* algorithm
- Three phases
 - Linguistic matching
 - Determine initial matches based on schema element identifiers
 - Structure matching
 - Modify initial values based on element structure
 - Creation of mappings/matches
 - · Choose the matches to return as result
 - Method depends on the intended use for the matches, e.g.
 - Prune matches below a given threshold
 - Return only leaf-level matches



Middleware for Heterogenous and Distributed Information Systems -WS06/07

Cupid Linguistic Matching

Normalization

 Tokenization: split identifiers into tokens based on punctuation, case, etc. e.g. POBillTo ⇒ {PO, Bill, To} five token types: number, special symbol, common word, concept, content

31

- Expansion: expand acronyms with the help of a thesaurus/dictionary e.g. Qty

 Quantity
- Tagging: identifiers related to a known application concept are tagged with the concept e.g. identifiers *Price, Cost* and *Value* are tagged with the concept *Money*

Categorization

- Clusters elements into categories (= a group of elements identified by a set of keywords)
- Goal: reduce comparisons to only those elements within compatible categories
- One category for each:
 - Concept tag
 - Data type (coarse grained, e.g., number, string, date, ...)
 - Container (e.g., address contains city, state, and street)
- Elements can belong to multiple categories
- Categories are compatible, if their respective sets of keywords are "name similar"



Cupid Linguistic Matching (cont.)

- Name similarity:
 - The name similarity of two token sets T₁ and T₂ is the average of the best similarity of each token in set T₁ with a token in set T₂
 - To determine the similarity of two tokens t₁ and t₂, a thesaurus lookup is performed
 - If no thesaurus entry is present for a pair of tokens, substring matching is used to identify common pre- and suffixes

Comparison

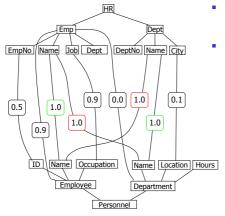
- Determines the linguistic similarity coefficient lsim(s,t) $s \in S$, $t \in T$, for pairs of elements of the two schemas S and T
- For each pair of elements s, t from compatible categories
 - 1. Calculate the name similarity of the element tokens *per token type*
 - 2. Calculate the weighted mean of the per-token-type name similarity (concept and content tokens are assigned a higher weight)
 - 3. Calculate Isim for the pair by scaling the result of 2. with the maximum name similarity of the categories of s and t $\,$
- Result: a table of linguistic similarity coefficients lsim(s,t) in the range [0,1]

33



Middleware for Heterogenous and Distributed Information Systems -WS06/07

Cupid Linguistic Matching - Problems



- Linguistic matching does not consider context: e.g., false positive: Emp/Name is as similar to Employee/Name as it is to Department/Name
- Linguistically dissimilar, but semantically related elements are underrated (caused by missing or incomplete thesaurus)
 e.g. Dept/City – Department/Location

(not all matches shown)



Cupid Structural Matching

- Based on a tree representation of the structure of the schema
- TreeMatch algorithm
- Basic intuitions
 - 1. A pair of leaves from two trees is similar, if
 - a) they are individually similar (linguistic, data type, ...)
 - b) their neighbors (ancestors and siblings) are similar
 - 2. A pair of non-leaves is similar, if
 - a) they are linguistically similar
 - b) their subtrees are similar
 - 3. A pair of non-leaves is structurally similar, if their respective leaves are highly similar (not necessarily their direct children)
- Initialize ssim for all leaves using a data type compatibility matrix (range [0,0.5])

35

- Stronglink: similarity between two leaves is above threshold th_{accept}
 - based on wheighted similarity (see next chart)



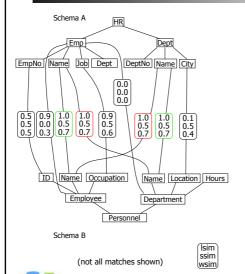
Middleware for Heterogenous and Distributed Information Systems -WS06/07

Cupid Structural Matching (cont.)

- Iterate over the tree nodes in post-order (bottom-up calculation)
- For each pair s,t:
 - Calculate ssim(s,t) as the fraction of leaves in the two subtrees below s and t that have at least one stronglink to a leaf in the other subtree
 - Calculate a weighted similarity measure wsim(s,t):
 wsim(s,t) = W_{struct}·ssim(s,t) + (1-W_{struct})·lsim(s,t)
 - If wsim(s,t) is above threshold th_{high}, increase the similarity of each pair of leaves in the subtrees of s and t by a factor c_{inc} (not exceeding 1)
 - If wsim(s,t) is below threshold th_{low} , decrease the similarity of each pair of leaves in the subtrees of s and t by a factor c_{dec} (but never below 0)



Cupid Structural Matching – Example



© Prof. Dr.-Ing. Stefan Deßloch

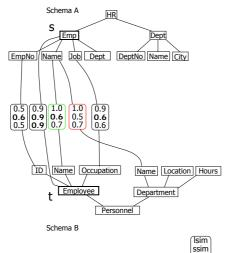
© Prof. Dr.-Ing. Stefan Deßloch

- Initialization:
 - ssim set to 0.0 for all non-leaf nodes
 - ssim set to data type similarity for leaves
- Parameters:
 - th_{accept} = 0.5
 - $w_{\text{struct}} = 0.7$
 - $th_{high} = 0.7$, $c_{inc} = 1.2$
 - $th_{low} = 0.3, c_{dec} = 0.8$

Middleware for Heterogenous and Distributed Information Systems -WS06/07

Cupid Structural Matching – Example (cont.)

37



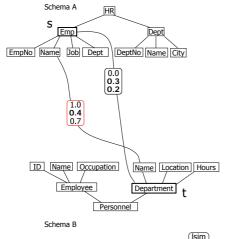
- Iteration for
 - s = Emp, t = Employee:
 - Calculate ssim:

 3 out of 4 leaves of Emp have stronglinks to leaves of Employee, 3 out of 3 leaves of Employee have stronglinks to Emp ssim(s,t) = 6/7 ≈ 0.9
 - $\begin{array}{ll} \bullet & \text{Calculate wsim:} \\ \text{wsim}(s,t) = w_{\text{struct}} \cdot \text{ssim}(s,t) + (1 \cdot w_{\text{struct}}) \cdot \text{lsim}(s,t) \\ &= 0.7 \cdot 0.9 + 0.3 \cdot 0.9 = 0.9 \end{array}$
 - Modify structural similarity for leaves of s and t: $wsim(s,t) = 0.9 > th_{high} = 0.7$ \Rightarrow increase ssim for each pair $(l_{s,l}t_{l})$, $l_{s} \in leaves(s)$ and $l_{t} \in leaves(t)$: $ssim_{new}(l_{s},l_{t}) = ssim_{old}(l_{s},l_{t}) \cdot c_{inc} = 0.5 \cdot 1.2 = 0.6$ (wsim for leaf-pairs is left unchanged)
- Result:
 - Similarity between s and t increased, because children are similar (intuitions 2b and 3)
 - Similarity between the child nodes increased, because their neighbors (here: ancestors) are similar (intuition 1b)

Middleware for Heterogenous and Distributed Information Systems -WS06/07

38

Cupid Structural Matching – Example (cont.)



- Iteration for
 - s = Emp, t = Department:
 - Calculate ssim:
 ssim(s,t) = 2/7 ≈ 0.3
 (1 out of 4 leaves of Emp have stronglinks to leaves of Department, 1 out of 3 leaves of Department have stronglinks to leaves of Emp)
 - Calculate wsim: wsim(s,t) = w_{struct} ·ssim(s,t) + $(1-w_{struct})$ ·lsim(s,t) = $0.7 \cdot 0.3 + 0.3 \cdot 0.0 = 0.21 \approx 0.2$
 - Modify structural similarity for leaves of s and t: $wsim(s,t) = 0.2 < th_{low} = 0.3$ \Rightarrow decrease ssim for each pair ($l_{sr}l_{t}$), $l_{s} \in leaves(s)$ and $l_{t} \in leaves(t)$: $ssim_{new}(l_{sr}l_{t}) = ssim_{old}(l_{sr}l_{t}) \cdot c_{dec}$ (wsim for leaf-pairs is left unchanged)
- Result:
 - Similarity between Emp/Name and Department/Name decreased, because their ancestors are not similar

Middleware for Heterogenous and Distributed Information Systems -WS06/07



39

Cupid - Summary

- TreeMatch exploits a schema element's context to modify similarity values
- Helps to discern between pairs that were rated identical by linguistic matching:
 - Confidence of false positives reduced:
 - Match confidence between leaves with dissimilar ancestors decreases
 - Match confidence of linguistically similar non-leaves with different children decreases
 - Confidence of false negatives or uncertain matches increased
 - Match confidence of leaf-pairs with similar ancestor increases
 - Match confidence of linguistically dissimilar non-leaves with similar children increases



Prof. Dr.-Ing. Stefan Deßloch AG Heterogene Informationssysteme Geb. 36, Raum 329 Tel. 0631/205 3275 dessloch@informatik.uni-kl.de



Multi-database languages/ Schematic Query Languages



Middleware for Heterogenous and Distributed Information Systems - WS06/07

Limitations of SQL

- Standard SQL is unable to generically solve most forms of schematic heterogeneity
- Comp. Person Men/Women example

```
        Schema A
        Person | ID | Name | Gender | 1234 | Bob | male | 4567 | Jane | female
        Men | Women | Schema B
        Schema B

        ID | Name | 1234 | Bob | Mane | 4567 | Jane | Female
        ID | Name | 1234 | Bob | 4567 | Jane | 4567 | Jane | 1234 | Bob | 1234 | Bob
```

Can be solved with relational view(s)...

```
A to B CREATE VIEW Men AS
SELECT ID, Name
FROM Person
WHERE Gender='male'

CREATE VIEW Women AS
SELECT ID, Name
FROM Person
WHERE Gender='female'

WHERE Gender='female'

Row A

CREATE VIEW (ID, Name, Gender)
AS
SELECT ID, Name, 'male'
FROM Men
UNION
SELECT ID, Name, 'female'
FROM Women
```

 ... but only because the number of different "categories" (here: genders) is known a priori (and fixed)



Limitations of SQL (cont.)

• e.g., replace gender with department:

Schema A Person

<u>ID</u>	Name	Department
1234	Bob	Accounting
4567	Jane	Sales
9876	Joe	Service




Sales ID Name Accounting Name Bob 4567 Jane

CREATE VIEW (ID, Name, Department)

Schema B Service <u>ID</u> Name 9876 Joe

- Departments might change over time
- When using static views as before
 - Each new department in A requires its own view definition to transform to schema B
 - Each new department in B requires a modification of the view to transform to schema A
- → Expensive maintenance



WHERE Department ='Service'

SELECT ID, Name, 'Accounting' FROM Accounting UNION SELECT ID, Name, 'Sales' FROM Sales

B to A

SELECT ID, Name, 'Service' FROM Service

Middleware for Heterogenous and Distributed Information Systems -WS06/07

A to B

43

Schematic Query Languages

- Solution: Extend SQL to be able to transform data to metadata (and v.v.)
- → Schematic Query Languages (a.k.a. Multi-database QLs)
- Examples
 - SchemaSQL
 - FIRA/FISQL
- Challenge:
 - The schema of the result of a query is now dependent on the data actually present in the input relations
 - To allow such dynamic schemas, schematic query languages have to extend the
- In addition, schematic query languages provide mechanism to access different databases in a single query



Example Databases

Kaiserslautern (KL)				
Sales				
Store	Department	AvgSales		
Innenstadt	TV	139000		
Innenstadt	Computer	156000		
Innenstadt	Hifi	118000		
Gewerbegbt	TV	112000		
Gewerbegbt	Computer	180000		
Gewerbegbt	Hifi	57000		
	•			

Mannheim (MA) AvgSales						
Store	TV	Computer	Hifi			
Quadrate	205000	234000	108000			
Kaefertal	90000	76000	87000			
Sandhofen 73000 81000 98000						

Trier (TR)					
Eisenbahnstr			Hauptstr		
Dept	AvgSales		Dept	AvgSales	
TV	67000		TV	74000	
Computer	51000		Computer	103000	
Hifi	78000		Hifi	89000	
_ ' _					



Middleware for Heterogenous and Distributed Information Systems -WS06/07

SchemaSQL

- Lakshmanan, Sadri & Subramanian [LSS96, LSS01]
- First approach addresses the issue of schematic heterogeneity with SQL

45

- Built on top of SQL by providing an extended FROM clause:
 - Specify range variables ("aliases") not only over tuples of relations, but also over
 - the databases of the (M)DBMSthe relation names of a database
 - -> db->
 - attribute names of a relation
- db::rel->
- tuples of a relation (-> SQL)distinct values of an attribute
- db::rel db::rel.attr
- Elements of the FROM clause can be nested, e.g.
 FROM xdb-> xdbtables, xdbtables-> atts
 - to iterate over the relations of database xdb and then over the relations' attributes
- Variables in the FROM clause can be used in view definitions for dynamic result schemas



Middleware for Heterogenous and Distributed Information Systems -WS06/07

46

SchemaSQL – Example

Transform KL database to MA format:

```
CREATE VIEW KL2MA::AvgSales(Store, KD) AS SELECT KS.Store, KS.AvgSales 3
FROM KL::Sales KS, KS.Department KD
```

- 1. Dynamic result schema: number of attributes depends on number of attribute values in the source relation's department attribute
- 2. Nesting of sets in FROM clause
- 3. A source tuple's value for AvgSales is placed in the result column depending on the value of the tuple's Department attribute (merge into one result tuple is implicit)
- Problem: Operation (the merge) is not well-defined for all source relations

47

- What happens if there was an additional tuple ("Innenstadt","Hifi", 97500) in the KL database? Which value (11800 or 97500) to place into the "Hifi" column?
- SchemaSQL does not answer this question



Middleware for Heterogenous and Distributed Information Systems -WS06/07

SchemaSQL - Example (cont.)

- Aggregation over a variable number of columns
- e.g. "What are the average sales of the Mannheim stores, across all departments?"
- Number of departments cannot assumed to be fixed!

```
SELECT MS.Store, AVG(MSAtts)
FROM MA::AvgSales MS, MA::AvgSales-> MSAtts
WHERE MSAtts<>'Store'
GROUP BY MS.Store
```

Use of attribute set in aggregate function

Mannheim (MA) AvgSales					
Store	TV	Computer	Hifi		
Quadrate	205000	234000	108000		
Kaefertal	90000	76000	87000		
Sandhofen	73000	81000	98000		



SchemaSQL – Criticism

- Semantics of a SchemaSQL SELECT statement differs depending on context:
 - e.g., query from Example 2, placed in a view definition:

```
CREATE VIEW MA::PerDeptAvgs(Store, MSAtts) AS
SELECT MS.Store, AVG(MSAtts)
FROM MA::AvgSales MS, MA::AvgSales-> MSAtts
WHERE MSAtts<>'Store'
GROUP BY MS.Store
```

Query now computes the averages for each department individually!


49



Middleware for Heterogenous and Distributed Information Systems -WS06/07

FIRA/FISQL

- Presented by Wyss and Robertson [WyRo05]
- Extends the relational model to the federated relational model
 - Number of output relations and their attributes is fully dynamic
- Provides an extended SQL syntax (Federated Interoperable SQL, FISQL)
- Provides a sound theoretical foundation by specifying the underlying algebra operators (Federated Interoperable Relational Algebra, FIRA)
- FIRA/FISQL is transformationally complete:
 - Transform any form of relational metadata to data and v.v.



FISQL allows nesting of queries



FIRA/FISQL Data Model

- Federated relational data model:
 - Extends the relational model to incorporate metadata
 - A federated tuple is a mapping from a finite set of names S (=attribute names) to values; S is known as the schema of the tuple.
 - A federated relation has a name and contains a finite set of federated tuples
 - A federated database has a name and consists of a finite set of federated relations
 - A federation consists of a finite set of federated databases
 - The schema of a federated relation is the union of the schemas of the tuples
 - Operations that add/change/delete tuples may modify the relation schema
- Defines federated counterparts of the six standard relational operators, e.g.
 - Renaming of relations (in addition to attributes)
 - Cartesian product/union/difference of databases
- Introduces six new operators
- Most operators defined on federated relations and on federated databases, i.e. operators take a relation/database as input and produce a relation/database as output

51



Middleware for Heterogenous and Distributed Information Systems -WS06/07

FIRA/FISQL – Operators

- Drop-projection $\mu_A(R)$, $\mu_A(D)$
 - Two variants: one for relations, one for federated databases
 - Parameter A is the set of attributes to be removed from the relation/fed. DB
 - Required to generically handle relations/fed. DBs with variable schema
- Down $\downarrow_{\tau}(R), \downarrow_{\tau}(D)$
 - Two variants: one for relations, one for federated databases
 - "Demotes" a table R's metadata to data by creating a relation metadata; and forming its crossproduct with R.
 - For a relation R with name N and attributes A_1 ... 1_n , the relation *metadata*; is defined as:

metadata_i(R)=

N Ν a_i

 A_1

 A_2

...

Ν

- Ignores metadata columns: $\downarrow_i(R) = \text{metadata}_i(R) \times \mu_{r_i,a}(R)$
- Attribute Dereference $\Delta_A^B(R)$
 - The value of attribute B of the target tuple t is determined by using the value found in the attribute named equal to t's value in column A, values of all other attributes of t are equal to the respective value of those in source tuple s
 - Let t[X] denote the value of attribute X of tuple t. The attribute values of a result tuple t are obtained from the values of its respective source tuple s like this:

$$t[X] = \begin{cases} s[s[A]] & \text{if } X = B \\ s[X] & \text{otherwise} \end{cases}$$



FIRA/FISQL - Operators (cont.)

- Generalized Union $\Sigma(D)$
 - Creates a relation holding the outer union of all relations in the database D
- Transpose τ_A^B (R)
 - For each distinct value of the parameter column B in the input relation R, create a column in the result relation (whose name is the respective value of B)
 - For each tuple t of the result relation, obtain the value of column X (denoted t[X]) from the respective source tuple s like this:

$$t[X] = \begin{cases} s[A] & \text{if } X = s[B] \\ s[X] & \text{if } X \in \text{schema}(s) \\ & \text{NULL otherwise} \end{cases}$$

- i.e.: for each new attribute N_i, its value is that of the source tuple's A attribute if the source tuple's B attribute value is equal to the name of attribute N_i, NULL otherwise
- other attributes remain unchanged
- Partition operator $\wp_A(R)$
 - Roughly the opposite of Generalized Union
 - Creates a federated database with one relation for each distinct value in column A of input relation R

53



Middleware for Heterogenous and Distributed Information Systems -WS06/07

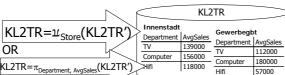
FIRA/FISQL example - KL2TR

- Transform the Kaiserslautern database to the format of the Trier database
- Requires the Partition operator $\wp_{A}(R)$ and (drop) projection









Gewerbeabt TV 112000 Gewerbegbt Computer

FISQL statement:

SELECT KS.Department AS Dept, KS.AvgSales INTO KS.Store FROM KL.Sales KS



Middleware for Heterogenous and Distributed Information Systems -WS06/07

54

FIRA/FISQL example - MA2KL

- Transform the Mannheim database to the format of the Kaiserslautern database
- Requires a combination of the down and attribute deference operator



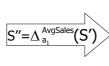


© Prof. Dr.-Ing. Stefan Deßloch

55

Middleware for Heterogenous and Distributed Information Systems -WS06/07

FIRA/FISQL - MA2KL (cont.)



	S"						
	r ₁	a_1	Store	TV	Computer	Hifi	AvgSales
	AvgSales	TV	Quadrate	205000	234000	108000	205000
	AvgSales	Computer	Quadrate	205000	234000	108000	234000
>	AvgSales	Hifi	Quadrate	205000	234000	108000	108000
	AvgSales	TV	Kaefertal	90000	76000	87000	90000
	AvgSales	Hifi	Sandhofen	73000	81000	98000	98000

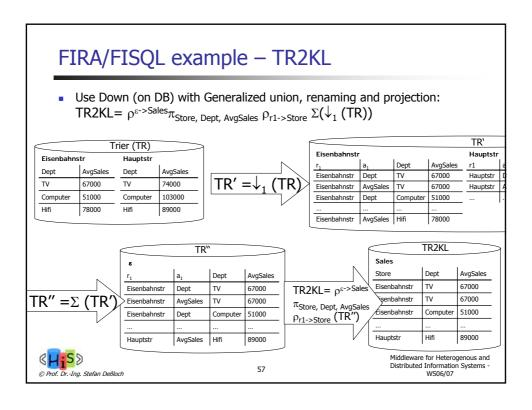
Cleanup:

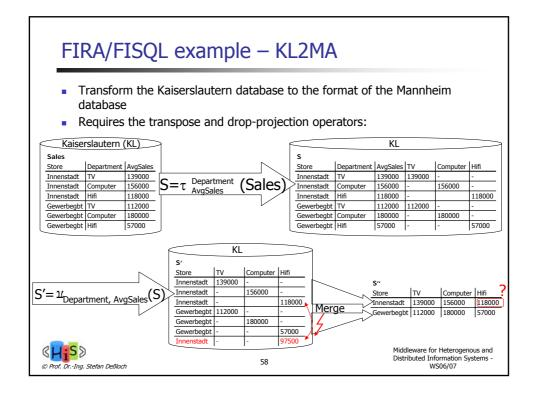
MA2KL= $\pi_{Store, Department, AvgSales} \rho_{a1->Department}(S'')$

MA2KL

Store	Department	AvgSales
Quadrate	TV	205000
Quadrate	Computer	234000
Quadrate	Hifi	108000
Kaefertal	TV	90000
Sandhofen	Hifi	98000







FIRA/FISQL - Merging

- Merging of tuples required
 - Merging is simple if no "conflicts" arise
 - Merge not uniquely defined if tuples conflict
 - Two tuples t₁, t₂ of a relation with n attributes are mergeable if either
 - $t_1[A_i] = t_2[A_i]$ or
 - one of t₁[A_i] or t₂[A_i] is a null value

holds for 1≤i≤n

■ The merge t of two mergeable tuples t_1 , t_2 (denoted $t = t_1 \odot t_2$) is defined as

$$t[A_i] = \begin{cases} t_1[A_i] & \text{if } t_1[A_i] \text{ not null} \\ t_2[A_i] & \text{otherwise} \end{cases} \text{ for } 1 \le i \le n$$

- Optimal tuple merge
 - For a relation schema R and two relations r₁ and r₂ that are instances of R, r₂ is a tuple merge of r₁, if it can be obtained from r₁ by a finite sequence of merge operations of mergeable tuples
 - A tuple merge r₂ of r₁ is an optimal tuple merge, if for every r₃ that is also a tuple merge of r1
 |r₂| ≤ |r₃| holds

59



Middleware for Heterogenous and Distributed Information Systems -WS06/07

FIRA/FISQL - Merge Operator

- (Unique optimal tuple) Merge Operator μ(R) [WyRo05b]
 - Let R be a relational schema, and r an instance of R
 - Let Ø^R denote the empty relation of schema R
 - Then the unique optimal tuple merge of r is

 $\mu(r) := \begin{cases} \emptyset^R \text{ if there is more than one optimal tuple merge of } r \\ \text{the unique optimal tuple merge otherwise} \end{cases}$

- Merge was not part of the original FIRA/FISQL
 - → No FISQL syntax specified
- FISQL statement (without merge):

```
SELECT DROP (KS1.Department, KS1.Avgsales)

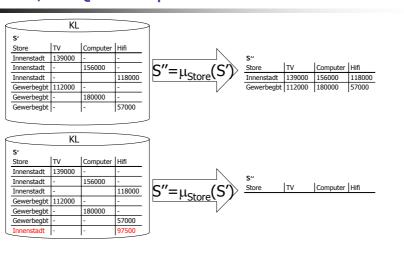
FROM (SELECT KS.*, [KS.Avgsales] ON [KS.Department]

FROM KL.Sales AS KS) A B

AS KS1
```



FIRA/FISQL example - KL2MA continued



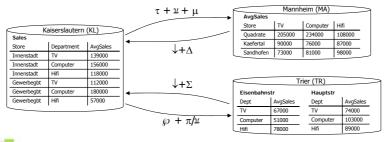
61

© Prof. Dr.-Ing. Stefan Deßloch

Middleware for Heterogenous and Distributed Information Systems -WS06/07

FIRA/FISQL - Summary

- Theoretically sound approach to resolve schematic heterogeneity
- Open questions:
 - How does grouping/aggregation fit into the model?
 - Group by/aggregate over an unknown set of attributes ?
 - Could allow the user to solve the merge problem for relations with conflicting tuples by explicitly specifying the desired merge semantics (using an aggregate function)
 - What does transformational completeness mean in the XML data model?





Prof. Dr.-Ing. Stefan Deßloch AG Heterogene Informationssysteme Geb. 36, Raum 329 Tel. 0631/205 3275 dessloch@informatik.uni-kl.de



Schema Integration



Middleware for Heterogenous and Distributed Information Systems - WS06/07

Schema Integration

- Goal: Create an integrated schema T from a set S of schemas that is:
 - complete (contains all concepts of S)
 - minimal (contains semantically equivalent concepts only once)
 - correct (each concept must correspond to a concept of at least one source)
 - intelligible (humans can understand the schema, e.g., names of concepts and their attributes should be preserved where possible)
- Schema Integration is *not* about transforming data from one schema to another (→ Information integration, data fusion)
- Also known as schema (or ontology) merging
- Can be separated into four phases [BLN86]:
 - Preintegration
 - Choose schemas to integrate
 - Collect additional information (e.g., documentation of data sources)
 - Comparing the schemas
 - Schema Matching
 - Identify conflicts



Schema Integration (cont.)

- "Conforming" the schemas
 - Resolve conflicts, e.g., by renaming attributes, restructuring (e.g., (de-)normalization))
 - At the end of the phase, identical concepts are represented identically in all schemas
- Schema Merging and Restructuring
 - Superimpose schemas
 - Restructure to meet the four goals
- Two main categories:
 - Binary approaches integrate exactly two schemas
 - n-ary approaches integrate an arbitrary number of schemas in one step
- For binary approaches, the sequence in which they are applied to the n input schemas can make a difference
- Most approaches are not algorithms, but guidelines
 - Even algorithms require manual conflict resolution
 - → At best semi-automatic
- Examples:
 - Rondo Merge Operator [PoBe03]
 - Generic Integration Model (GIM) [ScSa05]



Middleware for Heterogenous and Distributed Information Systems -WS06/07

Rondo Merge Operator - Schema Representation

65

- A model L is a triple (E, Root, Re), with E being a set of elements, Root ∈ E being the root element of the model, and Re being the set of relationships of the model
- Elements with required properties name and an internal ID
- Binary, directed relationships R(x,y) with cardinality constraints and five different kinds:
 - Associates A(x,y) elements x and y are associated in a (not further specified) manner
 - Contains C(x,y) element x (container) contains element y (containee) (Containment)
 - Containees cannot exist on their own (i.e., delete on the container cascades to the containees)
 - transitive and acyclic
 - Has-a H(x,y) element x has a subelement y (Aggregation)
 - weaker than contains: no cascading of deletes, cycles allowed
 - Is-a I(x,y) x is a specialization of y (Specialization/Generalization)
 - transitive and acvelic
 - Type-of T(x,y) x is of type y
 - an element can be of at most one type (one-type restriction)



Rondo Merge Operator (cont.)

- Metamodel-specific relationship implication rules to infer implicit relations based on explicit relations, e.g.
 - If T(q,r) and I(r,s), then T(q,s) an element q of type r is implicitly also an instance of any of r's superclasses s
 - If I(p,q) and H(q,r), then H(p,r) and If I(p,q) and C(q,r), then C(p,r) an element inherits aggregates and components from its superclasses
- Mappings (=sets of correspondences) are themselves models
 - · Contain mapping elements (two kinds: equality and similarity)
 - Contain mapping relationships M(x,y), indicating that mapping element x represents element y
 - All model elements y represented by a single mapping element via M(x,y) are said to correspond to one another

67



Middleware for Heterogenous and Distributed Information Systems -WS06/07

Rondo Merge Operator Requirements

- Inputs:
 - Two models A and B
 - A mapping Map_{AB} (=set of correspondences) between A and B
 - Optional: an indication which model is the preferred one
- Output: a merged model G
- Merge semantics based on Generic Merge Requirements
 - 1. Each element e with e \in A $\,\cup$ B \cup Map_{AB} corresponds to exactly one element e' in G (Element preservation)
 - 2. Two input elements are only mapped to the same element in G if the mapping indicates that they are equal (Equality preservation)
 - 3. Each input relationship is represented directly in G or implied by G (according to the rules of the metamodel) (Relationship preservation)
 - Elements which are similar (but not equal) according to Map_{AB}, remain separate in G and are related by a relationship (Similarity preservation)
 - 5. No other elements besides those specified in rules 1-4 exist (Extraneous item prohibition)
 - 6. An element e in G has a property p if it has a corresponding element e' in A or B that has property p (Property Preservation)



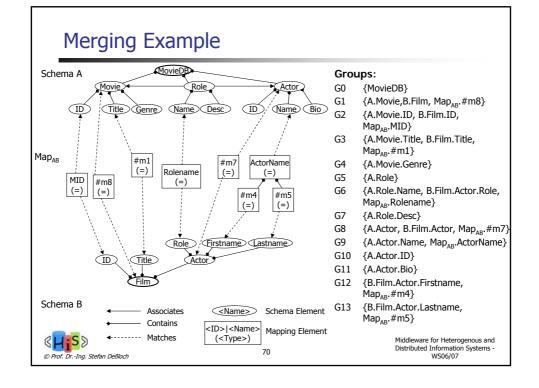
Rondo Merge Algorithm

- Form groups of elements for which an equality mapping exists (directly or transitively)
 - Groups include the mapping elements themselves
- For each group I, create an element e in G:
 - ID(e) is set to an unused ID value
 - For other properties p of e, p's value v is in order of precedence:
 - 1. the value of property p of a mapping element in I for which property p is defined, otherwise
 - the value of property p of an element in I of the preferred model for which p is defined, otherwise
 - 3. the value of property p of $\mbox{any element}$ of I for which p is defined.
 - If more than one value is possible in 1-3, one is chosen arbitrarily
 - → Values of mappings take precedence over those of the preferred model over those of the other model
- For each pair of elements e' and f' in G that correspond to different groups E and F
 - if for any two $e \in F$ and $f \in F$ a relationship R(x,y) of kind t exists in A resp. B

69

- create a relationship R(e',f') of kind t in G
- Relationships between elements of the same group are ignored
- Remove implied relationships until a mincover remains
- Resolve conflicts





Merging Example (cont.)

- Merge(A,B, Map_{AB}) with A as the preferred schema
 - One element for each group
 - replicate all associations between members of the groups as associations between the



Remove implied relationships to obtain minimum coverage of associations

71



Middleware for Heterogenous and Distributed Information Systems -WS06/07

Conflict resolution

- Fundamental conflicts (shared across all metamodels)
 - e.g. One-type restriction violated



Resolve e.g. by introducing a new type that inherits from both Integer and String



- Metamodel conflicts
 - Metamodel-dependent resolution rules
 - e.g., in most data models, an element can be containee in at most one container
 - e.g. Rolename in the example
 - remove one containment relationship
 - SQL92 does not have the concept of subcolumn (as needed for name(firstname, lastname))





Prof. Dr.-Ing. Stefan Deßloch AG Heterogene Informationssysteme Geb. 36, Raum 329 Tel. 0631/205 3275 dessloch@informatik.uni-kl.de



Integration Planning



Middleware for Heterogenous and Distributed Information Systems - WS06/07

Integration Planning – Goals

- Creation of an "executable mapping", i.e., a data transformation from source to target schemas
- Inputs
 - Source schemas (and data)
 - Target schema (and sample data)
 - (Correspondences)
- Output
 - An "executable mapping", i.e., a specification for data transformation from the sources to the target schema
 - e.g. SQL(/XML) queries/views, ETL scripts, XQuery statements etc.
 - Usually created manually with tool support
- Many different approaches to partially automate the process
 - Clio Query Discovery [MHH00]
 - Tupelo [FlWy06]
 - Integration Patterns [Gö05a]



Clio Query Discovery - Overview

- Clio is a combined tool for schema matching and mapping
- Creates executable mappings as SQL/XQuery statements for use in FDBMS
- Uses value correspondences (VCs):
 - Essentially complex 1:n matches
 - $\,\blacksquare\,\,$ A value correspondence v_i is a tuple (f_i,p_i) with
 - a function f_i describing how to derive a certain target attribute B from a set of source attributes A_k
 (and possibly from source metadata):
 - $\begin{array}{ll} f_i\colon dom(A_1)\; x\; dom(A_2)\; x\; ...\; dom(A_q) \; \to dom(B) \\ \bullet & a\; \emph{filter}\; p_i\; indicating\; which\; source\; values\; should\; be\; used: \end{array}$
 - p_i : dom(A₁) x dom(A₂) x ... dom(A_r) \rightarrow boolean
 - Note: function and filter of a correspondence can be defined on different sets of attributes
- Idea: Divide the set of value correspondences V into subsets each of which determines one way to compute a given target relation T_k

75



Middleware for Heterogenous and Distributed Information Systems -WS06/07

Clio Query Discovery - Algorithm

- Consists of four distinct phases
- For each target relation T_k
 - Partition V into potential candidate sets {c₁, ..., c_p} that contain at most one VC per attribute of T_k:
 - The c_i need not be disjoint
 - A c_i is called *complete* if it includes a VC for *every* attribute in T_k
 - Prefer complete potential candidate sets, and further prefer those that use the smallest set of source relations
 - Prune potential candidate sets that are subsets of another
 - Incomplete candidate sets are considered, as not every target attribute might have a VC
 - 2. Prune those potential candidate sets that cannot be mapped to a "good" query
 - To create a query, a way of joining the source relations of the potential candidate set is needed
 - Search for *join paths* (i.e. foreign keys) between the relations
 - If several join paths exist, use the one for which the estimated difference in size of an outer and an inner join is smallest, resulting in a minimum number of dangling tuples
 - If no join path exist, request the user to specify them
 - All potential candidate sets without a join path are removed
 - Result: Candidate sets for every target relation, representing different ways to obtain the values
 of the target relation
 - Each candidate set can be mapped to a Select-Project-Join(-Group-by-Aggregate) query



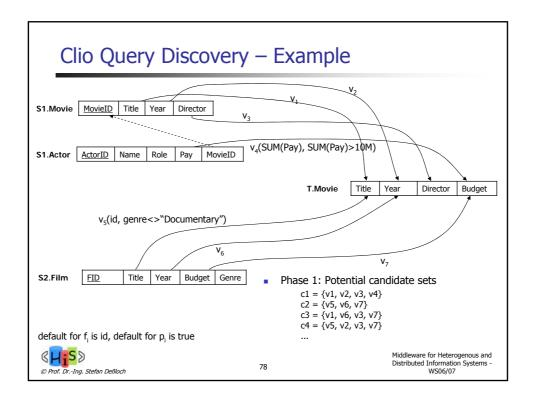
Clio Query Discovery – Algorithm (cont.)

- 3. Find sets of the candidate sets (covers) that contain every VC at least once
 - Determine a minimum cover, i.e., eliminate all covers from which candidate sets can be removed while still containing all VCs
 - Rank the remaining covers according to the inverse number of candidate sets they contain (less candidate sets means less queries)
 - For those with an equal number of candidate sets, choose those that have the largest number of target attributes in all candidate sets (i.e., minimize null values)
 - Present ranked covers as alternative mappings to the user
- 4. Create the query q for target relation T_k from the selected cover
 - $\, \bullet \,$ For each candidate set c_i in the cover, create a candidate query q_i such that
 - All correspondence functions f_k mentioned in c_i appear in the SELECT clause

77

- All source relations of the VCs in c_i appear in the FROM clause
- All predicates p_i of the VCs in c_i appear in the WHERE clause
- All source relations needed for join paths appear in the FROM clause and the join predicates appear in the WHERE clause
- If c_i contains aggregate functions, all attributes not in the aggregate function are selected as grouping
 attributes. If the aggregate is in the correspondence function f_{kr} it is placed in the SELECT clause. If it is in a
 predicate, it is placed in a HAVING clause.
- Combine all candidate queries q_i into q by the use of UNION ALL





Clio Query Discovery – Example (cont.)

- Phase 2: Eliminate potential candidate sets that have no good query
 - e.g. c₃ and c₄ have no join paths, others are subsets
 - Only c₁ and c₂ remain
- Phase 3: Find all minimum cover (sets of candidate sets that contain all VCs)
 → {{c₁,c₂}}

79

Phase 4: Create candidate querys and combined query:



Middleware for Heterogenous and Distributed Information Systems -WS06/07

Prof. Dr.-Ing. Stefan Deßloch AG Heterogene Informationssysteme Geb. 36, Raum 329 Tel. 0631/205 3275 dessloch@informatik.uni-kl.de



Dynamic Information Integration

The Paladin Project http://wwwdvs.informatik.uni-kl.de/aghis/projects/paladin/http://wwwdvs.informatik.uni-kl.de/aghis/staff/Goeres/offen.html



Differences to Classical Integration Scenarios

- Classical integration scenarios
 - Integrate data within organizations (department, company)
 - Limited degree of heterogeneity (as data sources come from similar context)
 - Assume a static, closed-world environment
 - Well-known data sources
 - Full administrative control over all involved data sources (i.e., very limited data source autonomy)
 - Well-defined and fixed user/application requirements
- Dynamic integration scenarios
 - Integrate data across organizational boundaries
 - Higher degree of heterogeneity
 - Technical/Data model: Choice of technology not limited by company policy
 - Semantic: data sources come from completely different backgrounds
 - Dynamic, open-world environment
 - Data sources come and go, or change their properties (export schema)
 - Several orders of magnitude more data sources
 - More and more diverse user requirements ("integration to the masses")

81

e.g. data grids, mashups

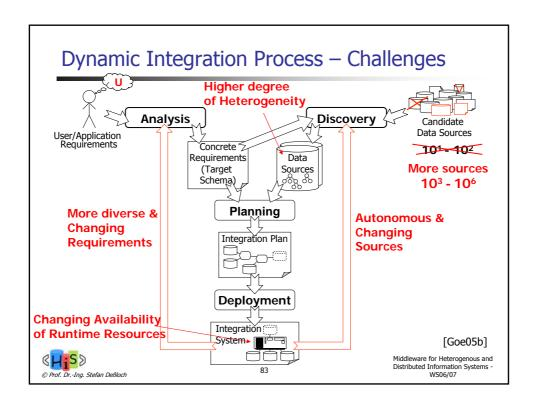


Middleware for Heterogenous and Distributed Information Systems -WS06/07

Challenges

- Requires a top-down approach to integration
 - Methods to specify a target schema for non-expert users
- Find the best sources for a given information requirement
 - Methods to discovery the most useful sources out of a very large number of candidates
- Reduce the human interaction needed for integration planning
 - Better automatic schema matchers
 - Improved (Semi-)automatic creation of integration plans from input schemas, target schema, and mappings across all kinds of data sources and data models
- Flexibility in the deployment of integration plans to different runtime environment
 - Users might not have the resources to host their own integration system
 - Hosting provided as service
 - Mechanisms for flexible redeployment needed to allow migration to different provider (due to cost, availability)





Paladin Metamodel Architecture - Motivation

- II involves many different tasks that require handling of data and metadata
 - For each II task, a plethora of different mechanisms, languages and tools exist with individual advantages and drawbacks
 - No single "swiss army knife" to tackle all integration problems
 - A practical integration scenario requires several tools, but
- Interoperability between tools is limited
 - No uniform representation of metadata (and data)
 - → Requires a lot of conversions (not always possible)
 - Very different mechanisms to describe data transformations
 - descriptive (query languages, algebras)
 - procedural/declarative/functional programming languages (XSLT, ETL scripts, shell scripts...)
 - parameterized black boxes (wrappers)
 - No single mechanism is powerful enough to express a complete source-to-target data transformation (integration plan)
 - → Actual integration plans have to be described by combining several mechanisms
 - → Integration plans are tightly coupled to a type of runtime system



Paladin Metamodel Architecture (PMA)

- Goal: An integrated model for data, metadata and operations [GoDe07]
- Graph-based representation of data and metadata that is
 - extensible (can support new metamodels)
 - lossless (support special features of different metamodels)
 - generic (capture common properties among different metamodels)
 - efficient (should not be overly verbose, especially for data representation)
 - natural
- Generic representation of arbitrary data and metadata management operators
 - All operations manipulate the graph structure of data and metadata represented in PMA
 - Idea: express the effects of operators as graph transformations
 - Chain transformations to obtain one consistent representation for source-to-target integration plans

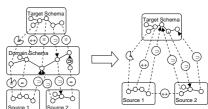
85



Middleware for Heterogenous and Distributed Information Systems -WS06/07

Discovery

- Begin integration planning with 10⁴-10⁶ sources?
 - Need to preselect the *most useful* data sources
- What makes a data source useful?
 - → Covers *similar concepts* as the target schema
- How are similar concepts identified (in the presence of heterogeneity)?
 - Schema matching!
 - But matching target schema with 10⁴-10⁶ sources is infeasible
 - Idea: Indirect schema matching via domain schemas
 - Matches can be created offline during data source registration
 - At discovery time, only the target schema has to be matched against (few!) domain schemas
 - Direct matches can be inferred assuming transitivity
 - Use inferred matches to calculate utility measures for the sources





Planning – Resolving semantic heterogeneity

- Schema Matching Framework (ScheMaF)
 - Idea: provide infrastructure on which to more easily implement new and existing schema matchers
 - Paladin Metamodel Architecture for the uniform and efficient representation of metadata and data

 Consideration and the forest part and metables and data.

 Consideration and the forest part and metables and data.
 - Generic access to metadata for schema-based matchers and
 to data (statistics) for instance-based matchers
 - Metadata/data import/export, preprocessing (stemming, tokenization), ...

87

- Individual schema matching approaches built as components on top of this infrastructure
- Allow the flexible wiring of different matchers into match plans
 - Import the schemas
 - Perform preprocessing
 - Apply matchers
 - Combine match results using different composite matchers
- Match plans can be domain-specific



Middleware for Heterogenous and Distributed Information Systems -WS06/07

Planning - Creating a Mapping

- Existing approaches to create "executable mappings" are algorithmic
 - Can only solve problems that the programmers anticipated
 - Are difficult to extend
 - Are usually limited to one or few metamodels
- Observations
 - Integration planning is essentially solving a large number of atomic mapping problems
 - The same abstract mapping problems appear in many different manifestations in many different application domains
 - Schema matches abstract from the detailed semantics of the application domain and capture application knowledge
 - Once matches have been determined, the actual application domain is irrelevant for solving the mapping problem
- Idea: Integration patterns [Goe05a]
 - Describe a problem situation (e.g., a specific constellation of schema elements and matches) in an abstract way
 - Provide an abstract solution to the problem (i.e., a small part of a mapping)
 - Recognize the abstract problem situation in a specific integration scenario
 - Adapt the abstract solution to the specific problem and apply it



Integration Patterns

- Problem description uses the graph representation of data and metadata
 - Describe problem situations as graph patterns
 - Describe solution as parameterized operator(s)
- Choose the "best" pattern for the given situation
 - Highest increase of similarity between input schemas and target schema (greedy approach)
 - Perform backtracking if dead end reached
- Compare to
 - Proving a theorem (the target schema)
 - starting with a set of axioms (the sources)
 - using a set of rules (the patterns)
- Result: an abstract integration plan formed by chained operators

89

- Open issues:
 - Decidability
 - Pattern granularity



Middleware for Heterogenous and Distributed Information Systems -WS06/07

Deployment

- Abstract integration plan cannot reasonably be used to answer queries directly (performance)
- Idea: Deploy abstract integration plan to (a federation of) concrete runtime platform(s)
 - e.g. translate the abstract plan to a set of configured wrappers and SQL views if target platform is an FDBMS
 - or translate it to an ETL script if a materialized integration is preferred
- Compare to Model-driven Architecture:
 - Abstract plan = platform-independent model (PIM)
 - Concrete plan = platform-specific model (PSM)
- Open issues:
 - Graph transformations are very generic, allow specifying the same operation in many different ways
 - How to recognize an operation in order to map it to the operators of a given target platform?



Prof. Dr.-Ing. Stefan Deßloch AG Heterogene Informationssysteme Geb. 36, Raum 329 Tel. 0631/205 3275 dessloch@informatik.uni-kl.de



Change Management in Large-Scale Information Infrastructures

The Caro Project

http://wwwdvs.informatik.uni-kl.de/aghis/projects/caro/index.html http://wwwdvs.informatik.uni-kl.de/aghis/staff/Stumm/aktuell.html



Middleware for Heterogenous and Distributed Information Systems - WS06/07

Change Management (CM) in Large-Scale Information Infrastructures

- Information infrastructures consist of dozens, hundreds or more single systems
 - Each system has metadata describing it
- Complex dependency structures between single systems
 - Federations, materialized views, workflows, replication, ...
- Local changes can impact a large part of the whole infrastructure
 - System failure, wrong results, data corruption, ...
 - Caused by schema changes, "bug fixes", changing file system structures, ...
- No central point of responsibility
 - Different departments, B2B scenarios, ...
- Heterogeneous and dynamic environment
 - Systems keep changing all the time
 - Metadata is provided in many different formats and models
- How to keep everything running?



What is System Metadata?

- Database and document schemas
 - SQL schemas, XML Schemas, DTDs, proprietary schemas for text and binary files, ...
- System configuration
 - Java property files, windows registry, ...
- ΔPTc
 - Libraries APIs, web services (WSDL files), ...
- Functional assertions
 - Behavior of function, methods, and software components.
- Quality assertions
 - Data quality assertions, execution time and speed, data freshness, ...
- ⇒ System Metadata (in CM): any fact about a system that could, if changed, have an impact on a dependent system.

93



Middleware for Heterogenous and Distributed Information Systems -WS06/07

Change Management and Change Impact Analysis (CIA)

- Organization
 - Strict Change Management Process: Adherence to a strict process ensures that no faults occur.
 - No/Ad-hoc Change Management Process: Without adherence to a CM process, probability of faults increases.
- CIA Time
 - Preventive: Analyze the impacts of changing a system before applying the changes.
 - Reactive: Impact analysis is done at some point in time after changes are applied.
- CIA Automation:
 - Automatic: The complete, global impact analysis as well as adapting systems to changes can be done automatically.
 - Semi-Automatic: At least some manual intervention is needed, either in CIA or in adaptation.
 - Manual: Everything has to be done manually.



Caro – Basic Idea

- A strict change management process, with fully automated, preventive CIA and automatic adaptation of impacted systems is not realistic.
 - The "human in the loop" will bypass uncomfortable procedures and processes, and enforcing them is not practicable.
 - High heterogeneity doesn't allow for a full automation.
 - Absence of centralized management and distributed responsibilities hinder preventive
- The best we can get is an approximation of the optimal case, on a "best effort" basis:
 - No assumptions regarding CM processes
 - Do preventive CIA if possible, and try to do reactive CIA as soon as possible after a change is applied.

95

 Enable the use of Caro as a distributed system, to account for different responsibilities in different areas of the information infrastructure.



Middleware for Heterogenous and Distributed Information Systems -WS06/07

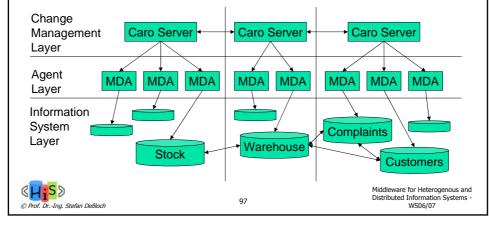
Caro - Goals

- Provide a model
 - to represent arbitrary system metadata in a generic way
 - to represent the dependencies between systems
- Provide algorithms for change impact analysis
 - locally within a system, and globally over system boundaries
- Provide means for preventive reactive change impact analysis
 - An editor to manually edit metadata, and let the analysis component calculate what impact these changes would have
 - Metadata Agents which observe information systems for changes, so they do not go undetected for a long time
 - Directives (system shutdown, administrator notification, automatic adaptation) to execute when changes are detected
- Provide a central management component
 - to store metadata of participating systems
 - to do global change impact analysis and coordinate the various metadata agents



Caro - Architecture

- Change Managers: change impact analysis, versioned metadata storage, communication between each other
- Metadata Agents: extracting metadata, observing systems for changes, notifying, initiating repair
- Dependent Systems: do not need to be aware of the Caro framework



Caro – Metadata Agents (MDAs)

- Generic MDA framework
 - Provides the common functionality of an MDA
 - Wrapper approach similar to Garlic
 - Not all systems have optimal capabilities, and the MDA framework has to account for that
- System-specific plugins
 - Implement the parts needed to "connect" to the system
- Tasks
 - Monitoring systems for changes (periodic or manual scan, or direct notification by the system if supported)
 - Metadata extraction (complete on initial deployment, later only the differences, if supported)
 - Analysis of the changes (intra-model analysis)
 - Communication between users, system, and Caro server
 - Editing interface for manual data entry
 - Executing directives



Caro - Model

Concepts

- Provision: The part of the metadata of a system visible to other systems
- Usage: The part of the metadata of a system specifying on which parts of another system it depends on
- A usage is generally a copy of a part of a provision

Metadata graphs

- A labeled, bipartite digraph
- Element nodes represent the metadata elements, like Tables, Columns, XML elements, types
- Relationship nodes represent the correlation of element nodes, like "hasColumn", "hasType"
- Literal nodes contain values, like table names or cardinality restrictions

Model layers

- The change impact system description model (CISDM) defines node types relevant for CIA
- Under the CISDM, models for specific data models (SQL, XML, ...) are defined

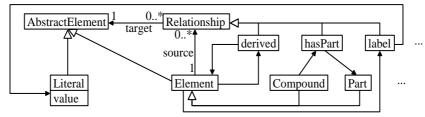
99



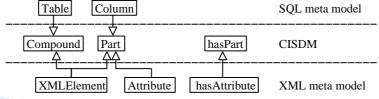
Middleware for Heterogenous and Distributed Information Systems -WS06/07

Caro - CISDM

Core CISDM containing change-relevant model elements



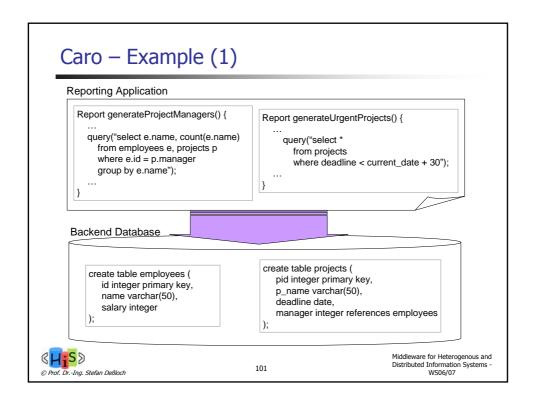
SQL and XML models inheriting from the core CISDM

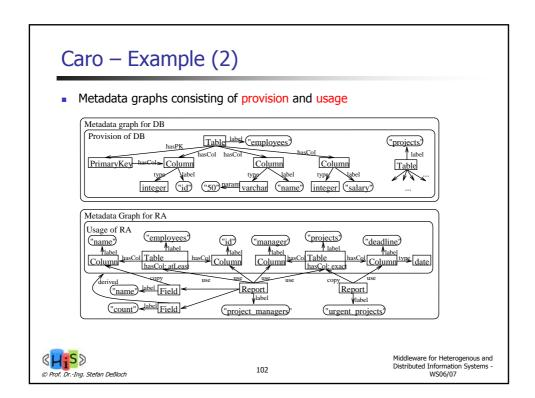


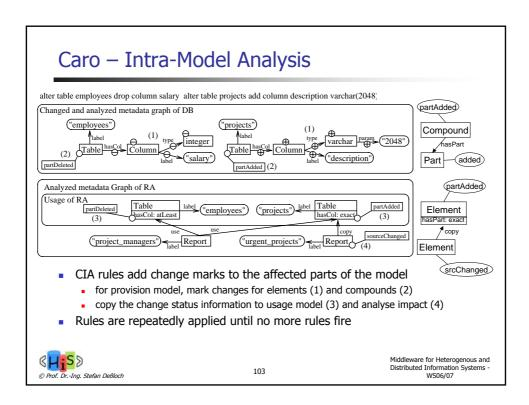
© Prof. Dr.-Ing. Stefan Deßloch

Middleware for Heterogenous and Distributed Information Systems -WS06/07

100

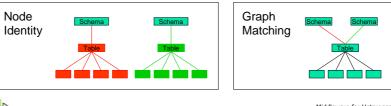






Caro - Inter-Model Analysis

- Usage is a subset of the provision
 - Usage and provision are matched with a graph matching algorithm, and change marks just copied over
- Computational complexity
 - Graph-subgraph matching is a NP-hard problem
 - In practical cases, the graphs have a very regular, tree-like structure
 - Matching can be done in an efficient way
- Advantage
 - No matching per node identity
 - If parts of a graph "move", e.g., a table moves to another schema, much fewer parts of the graph will be marked as changed



© Prof. Dr.-Ing. Stefan Deßloch

References (I)

[BLN86]

Batini, C.; Lenzerini, M. & Navathe, S.B. A comparative analysis of methodologies for database schema integration *ACM Comput. Surv., ACM Press,* 1986, *18*, 323-364 Cohen, W.W.; Ravikumar, P. & Fienberg, S.E. A Comparison of String Distance Metrics for Name-Matching Tasks. *IJWeb,* 2003, 73-78

[CRF03]

Fletcher, G.H.L. & Wyss, C.M. Relational data mapping in MIQIS SIGMOD 2005, ACM Press, 912-914 [FIWy05]

Fletcher, G.H.L. & Wyss, C.M. Data Mapping as Search. EDBT, 2006, 95-111 [FIWy06]

[GoDe07] Göres, J. & Dessloch, S

Towards an Integrated Model for Data, Metadata, and Operations

BTW 2007, to appear

[Goe05b] Göres, J.:

Goles, J.. Towards Dynamic Information Integration First VLDB Workshop on Data Management in Grids (DMG05), Trondheim, 2005, 16-29

[Goe05a]

Göres, J.: Pattern-based Information Integration in Dynamic Environments 9th International Database Engineering Applications Symposium (IDEAS 2005), 125-134 Substitution of the Control of the C [LeNa07]

105

[LSS96]



Middleware for Heterogenous and Distributed Information Systems -WS06/07

References (II)

[LSS01]

Lakshmanan, L.V.S.; Sadri, F. & Subramanian, S.N. SchemaSQL: An extension to SQL for multidatabase interoperability Database Systems, 2001, 26, 476-519

[RaBe01]

Database Systems, 2001, 20, 470-319
Rahm, E. & Bernstein, P.A.
A survey of approaches to automatic schema matching
VLDB Journal, 2001, 10, 334-350
Pottinger, R. & Bernstein, P.A.
Merging Models Based on Given Correspondences.
VLDB, 2003, 826-873

[PoBe03]

[MBR01]

[MGR02]

[MHH00]

[ScSa05]

VLDB, 2003, 826-873

Madhavan, J.; Bernstein, P.A. & Rahm, E.
Generic Schema Matching with Cupid
The VLDB Journal, 2001, 49-58

Melnik, S.; Garcia-Molina, H. & Rahm, E.
Similarity Flooding: A Versatile Graph Matching Algorithm
and Its Application to Schema Matching.
ICDE 2002, 117-128

Miller, R.J.; Haas, L.M. & Hernández
Schema Mapping as Query Discovery
VLDB 2000, Morgan Kaufmann, 2000, 77-88
Schmitt, I. & Saake, G.
A comprehensive ddatabase schema integration method based on the theory of formal concepts.
Acta Inf., 2005, 41, 475-524

Wyss. C.M. & Robertson, E.L.

ACLA III., 2005, 41, 473-524
Wyss, C.M. & Robertson, E.L.
Relational languages for metadata integration
ACM Trans. Database Syst., ACM Press, 2005, 30, 624-660
Wyss, C.M. & Robertson, E.L.
A formal characterization of PIVOT/UNPIVOT
CIKM 2005, ACM Press, 602-608

[WvRo05b]



[WyRo05]

Prof. Dr.-Ing. Stefan Deßloch AG Heterogene Informationssysteme Geb. 36, Raum 329 Tel. 0631/205 3275 dessloch@informatik.uni-kl.de



Data Integration

- Data Quality Problems
- Causes and Consequences
- Data Cleaning Approaches



Middleware for Heterogenous and Distributed Information Systems - WS06/07

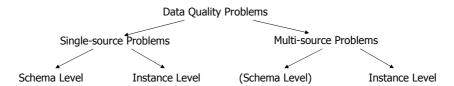
Data Quality

- All approaches discussed so far only resolve heterogeneity regarding the schemas/metadata of the data sources
- Problems in the data itself remain to be resolved:
 - Erroneous data (values outside domain, violated constraints)
 - Data inconsistencies (Contradictions across and within a data source)
 - Duplicates (Are two tuples from different sources referring to the same real world object?)
 - Completeness (Does a data source deliver all data for a concept?)
 - Credibility (Is the source reliable, can the data be trusted?)
 - Timeliness (Is the data up-to-date?)
- Many problems are similar to those for schema integration
 - Synonyms, homonyms ~ semantic heterogeneity
 - Do the tables "Person" and "Pers" refer to the same concept? ≈
 - Do "Gottlieb-Daimler-Straße" and "Gottl.-Daiml.-Str" refer to the same object?
 - Considerable degree of uncertainty
 - Scale of the problem several orders of magnitude larger:
 - $\sim 10^2 10^3$ schema elements, but $10^2 10^9 + +$ instances
 - Resolving data quality ("Data Cleaning") problems is extremely expensive
 - Today usually only done in replicating integration systems



Classification of Data Quality Problems

based on [RaDo00, LeNa07]



- Allocation of problems to categories is not always unambiguous
- Instance level multi-source problems were previously subsumed as syntactic heterogeneity
- Schema level multi-source problems were discussed in previous sections (forms of heterogeneity)

109



Middleware for Heterogenous and Distributed Information Systems -WS06/07

Single-source schema level problems

- Lack of integrity constraints: data source cannot enforce application constraints that are not made explicit using the facilities of the data model
 - No unique constraints → Duplicate values
 - No enforced referential integrity → inconsistent references
 - Inadequate typing (e.g. String to represent dates) → invalid values
 - Unspecified dependencies → dependency violations
 - e.g. Age = \$today birthdate
 - NOT NULL constraint omitted → missing values
- Bad Schema Design
 - e.g., redundancies in schema caused by denormalization
 - → Inconsistencies due to insert/delete/update anomalies



Single-source data level problems (I)

- Typos (e.g. "Gremany")
 - can be resolved by spellcheckers or domain experts
- Dummy values to "outwit" constraints
 - e.g. ZIP code 99999 used for "unknown value"
 - "John Doe" for an unidentified person
 - often resolvable for domain experts, but dummy values often not used consistently
- Wrong values value does not properly represent the real world
 - e.g. Movie(Title="Lord of the Rings", Year="1928")
- Deprecated values
 - e.g. Germany(Founded="1949", Chancelor="Gerhard Schröder")
- Cryptic values
 - encoded or abbreviated data values
- Embedded values
 - values embedded in other fields to compensate for missing fields
 - e.g. Movie(Title="Fight Club, 1999")
- Wrong allocation
 - correct value entered into wrong field/swapped values
 - e.g. Actor(Name="Tyler Durden", Role="Brad Pitt")



111

Middleware for Heterogenous and Distributed Information Systems -WS06/07

Single-source data level problems (II)

- Wrong reference
 - reference to an existing, but the wrong object
- Contradictory values
 - Address(Name="Kaiserslautern", ZIP="12345")
 - Student(Name="Christian Meier", Gender="f")
- Transpositions
 - different sequences used for data items within a field
 - Person("Hans Meier"), Person ("Müller, Karl")
- Duplicates
 - two or more data records representing the same real world object
 - techniques for duplicate detection and resolution
 - a problem with many names: record matching, entity resolution, instance disambiguation
 - Data Conflicts
 - Duplicates contradict each other
 - Movie(Title="Lord of the Rings", Year="1978") vs. Movie(Title="Lord of the Rings", Year="2001")
 - How to separate two duplicates with a conflict from two correct entries?



Multi-source data level problems

- Differentiation is difficult Therefore, multi-source data level problems
 - are new kinds of problems that typically occur during integration of several source (but can also be present in a single source)
 - include many of the single-source data level problems, e.g. Transpositions, Duplicates when they occur after integration
- Contradictory values
 - data from different sources contradict each other (≠Conflict!)
 - e.g. Source1.Person(ID="1234", Age="47") vs.
 Source2.Person(ID="1234", DoB="1983-06-03")
- Differing representations
 - e.g. Source1.Emp(ID="1234", Job="Sales Mgr.") vs. Source2.Emp(ID="1234", Job="S24")
- Different physical units
 - e.g. Source1.Person(Name="Herbert Meier", height="183") [cm] vs. Source2.Person(Name="Herbert Meier", height="72") [inches]
- Different precision
 - e.g. Source1.Movie(Title="Fight Club", runtime="2h19min") vs. Source2.Movie(Title="Fight Club", runtime="2h19min12sec")

113

- Different levels of details
 - e.g. "all actors" vs. "only main cast"



Middleware for Heterogenous and Distributed Information Systems -WS06/07

Entweder diese und die nächste Folie, oder diese ohne Entity

Resolution plus den Rest

Handling Data Quality Problems

- Two Phases
 - Data Scrubbing (individual records)
 - Resolve errors within individual tuples/data items
 - Normalise data
 - unify case, stemming, stopword removal, acronym expansion
 - Formating: unify date formats, person names ("H. Schmidt" vs. "Schmidt, H."), addresses
 - Conversions: convert numerical values to a single unit
 - simple for physical values (e.g.: length measures: conversion between m, cm, inch etc. is constant)
 - difficult for currencies! (which exchange rate to use? Today's? The rate at the (maybe unknown) insertion date?)
 - Remove outliers
 - test if data conforms to expectations (expressed as constraints, "sanity checks")
 - perform lookup in reference data (e.g., telephone directories)
 - Violated constraints
 - Test referential integrity
 - Entity Resolution
 - Detect and resolve duplicate records
 - Resolve inconsistencies among duplicates (Fusion)



Middleware for Heterogenous and Distributed Information Systems -WS06/07

114

Handling Data Quality Problems (II)

- Entity Resolution
 - Resolve problems involving multiple records
 - Detect duplicate entries
 - Pairwise comparison of tuples, calculation of a similarity value
 - If similarity above threshold -> duplicate detected
 - False positives and negatives
 - Determine quality of duplicate detection using
 - precision (percentage of identified duplicates that are really duplicates)

115

- recall (percentage of actual duplicates found)
- Very expensive: O(n²) (possibly very complex) comparisons
- Partition data and only compare tuples within a partion
- Data fusion
 - Combine detected duplicates into one consistent tuple
 - 4 cases: equality, subsumption, complement, conflict
 - Subtlety of null value semantics



Middleware for Heterogenous and Distributed Information Systems -WS06/07

Kurzfassung, des Themas, die oder

die folgenden Folien

wenn Kurzfassung, dann auf vorheriger Folie den Entity-

Resolution-Teil streichen

Duplicate Detection

- Basic idea: pairwise comparison of all tuples, for each pair
 - Determine similarity value *sim*
 - If value is above a given threshold th → duplicates detected
- Two conflicting goals:
 - Effectiveness high quality of the result
 - Result of a duplicate detection method contains four kinds of pairs of tuples:

		Reality				
		duplicate	no duplicate			
Result of	duplicate	true positive	false positive			
Method	no duplicate	false negative	true negative			

- Minimize false positives and false negatives
- Efficiency effort to obtain the result
 - A duplicate detection method has to scale well with the amount of data



Middleware for Heterogenous and Distributed Information Systems -WS06/07

116

Effectiveness of Duplicate Detection

- Two measures known from information retrieval to assess effectiveness
 - Precision fraction of actual duplicates among all pairs identified as duplicates
 - Recall fraction of correctly identified duplicates among all actual duplicates

$$precision = \frac{| true - positives |}{| true - positives | + | false - positives |}$$

$$recall = \frac{\mid true - positives \mid}{\mid true - positives \mid + \mid false - negatives \mid}$$

Precision and Recall illustrated using Venn diagrams



precision =
$$\frac{|m| \cap |c|}{|m|}$$
 recall = $\frac{|m| \cap |c|}{|c|}$

$$recall = \frac{|m| \cap |c|}{|c|}$$

- Recall and precision are themselves in conflict:
 - A cautious method will yield a high precision (only definitive duplicates are returned) but a low recall (a lot of actual duplicates will be missed)
 - A rigid method will yield a low precision (non-duplicates are returned) but a high recall (few actual duplicates will be missed)
- Combined assessment:

$$f$$
 - measure = $\frac{2 \cdot recall \cdot precision}{recall + precision}$

117



Middleware for Heterogenous and Distributed Information Systems -WS06/07

Efficiency

- Pairwise comparison of n tuples requires $n \cdot (n-1)/2$ comparisons $(O(n^2))$
- Expensive, even when effort for a single comparison is low
- Duplicate detection methods try to reduce the number of comparisons
- Partitioning
 - Split data items in (possibly overlapping) partitions
 - Compare only tuples within a partition
 - Increases efficiency at the cost of recall
 - A good partitioning scheme is hard to find
- Sorted-Neighborhood method [HeSt98]
 - Sort tuples based on a domain-specific key
 - e.g. the first three characters of a person's name concatenated with the year of the person's date of birth
 - Slide a window of fixed size w over the n data items (with w << n)
 - Determine similarity of tuples within the first window (requires w·(w-1)/2 comparisons)
 - Slide window in one-tuple increments. For each step, only w-1 new comparisons are needed, as only the new
 record has to be compared against the other records in the window (requires a total of (n-w)·(w-1) comparisons)
 - $w \cdot (w-1)/2 + (n-w) \cdot (w-1) = (w/2 + n-w) \cdot (w-1) = > O(w \cdot n)$
 - Total complexity (including sorting) O(w·n·log n)
 - Often the transitive closure of the is-duplicate relationship is created

 - Not without problems: FATHER ~ MATHER ~ MOTHER → FATHER ~ MOTHER ?
 Idea: cut the "transitivity chain" between the pair with the lowest similarity, declaring them to be no duplicates



Efficiency (II)

- Sorted-Neighborhood method (continued)
 - Quality of the result depends on window size and choice of the sort key
 - Window size not critical: Window sizes of ~20 have shown good results
 - Method is highly sensitive to the sort key, especially the initial characters
- → Multi-pass sorted neighborhood method
 - Use multiple sort keys and apply SNM to each of them
 - Duplicates that happen to be not in the same window in one pass, are likely to be in another
 - Experiments have shown that window size can be reduced compared to single-pass method
- Union/find method
 - For each group of duplicates, a prime representative is selected
 - Windowed method: for each new tuple, compare against representative of other groups
 - If the new tuple is dissimilar enough it is not considered a duplicate for this group
 - If the new tuple is similar enough it is considered a duplicate for this group

119

- If similarity to representative is in an uncertain range, the new tuple is compared with other members of the group to come to a decision
- Different strategies for the selection of the representative



Middleware for Heterogenous and Distributed Information Systems -WS06/07

Similarity Measures for Tuples

- Should return a high similarity if two tuples are probable duplicates
- Similarity measures for individual attributes differ depending on
 - Data type
 - Edit-distance- and token-based similarity measures for string comparison already discussed
 → Schema Matching)
 - Meaning of an attribute
 - e.g. street names (abbreviations common) vs. person names (order unknown)
 - Language
 - Source of the data
 - Manually entered values: difference between letters depends on their distance on a keyboard
 - Values received orally (e.g. via telephone): assign similarity depending on how words sound
- A similarity measure for pairs of records should be based on measures for their individual components (attributes)
 - Apply individual measures on attributes and calculate a weighted measure
 - Specific rules for a record set, e.g.

```
if ((t1.birthdate - t2.birthdate) < 5days
    OR Edit-Distance(t1.birthdate,t2.birthdate) <2 )
AND sim(t1.name,t2.name) > 0.5
THEN duplicate(t1,t2)
```



Data Fusion

- Merge the records that were identified as duplicates so that no real-world object is represented twice in the database
- Data about a RW object missing in one source can be taken from another source
- Data source can contradict each other → Data conflicts
- Four types of relationships between duplicate tuples
 - Equality tuples agree on all attributes
 - $\, \bullet \,$ Subsumption a tuple t_1 subsumes tuple t_2 , if it has less null values than t_2 and agrees with t_2 on all non-null values
 - Complementation two tuples complement each other, if none subsumes the other and if for each non-null value of one tuple, the other tuple either has a null value or the tuples agree on the value
 - Conflict all other situations represent a conflict, i.e., if two duplicate tuples do not agree on at least one attribute value
- Subtlety of the semantics of null values
 - Value can be unknown
 - No value was applicable (inapplicable)
 - Value known but withheld
 - Many other possible interpretations
- Assumption: duplicate detection has added an ID attribute which is identical for all tuples of a duplicate group

121



Middleware for Heterogenous and Distributed Information Systems -WS06/07

Data Fusion – Example Relations

Movies

ID	Title	Year	Director	Runtime		
1	Fight Club	1999	Fincher	-		
1	Fight Club	1999	-	142		
2	Hunt for Red October	1990	-	134		
2	The Hunt for Red October	1990	McTiernan	-		
3	The Godfather	1972	Coppola	175		
4	Alien	1978	Scott	117		

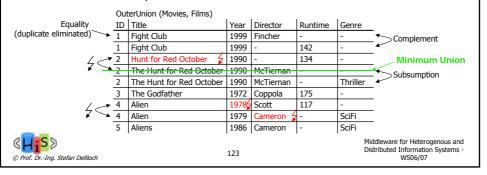
Films

ID				Genre
1	Fight Club	1999	Fincher	-
2	The Hunt for Red October	1990	McTiernan	Thriller
4			Cameron 4	SciFi
5	Aliens	1986	Cameron	SciFi
		•	•	



Data Fusion with Union Operators

- Union requires identical schemas of both input relations
 - Result contains all tuples that are at least within one of the input relations
 - Equality duplicates are removed
- Outer Union does not require identical schemas
 - Result schema is the union of the attributes of the input relations
 - Missing attributes in a tuple are assigned null values
- Minimum Union
 - Performs an outer union and removes all subsumed tuples
- Conflicts and Complements remain unresolved



Data Fusion with Join Operators

- Join
 - Use ID as join attribute
 - If no duplicates existed within the individual input relations, every RW object is represented by one tuple in the result
 - If duplicates existed, they are now multiplied
 - Tuples without a duplicate in the other relation are missing from the result
- Full Outer Join
 - All tuples of the input relations will be represented in the result
 - For tuples without join partner, the attributes coming from the other relation are filled with null values

SELECT M.ID, M.Title, F.Title, ...
FROM Movies M FULL OUTER JOIN Films F ON M.ID=F.ID

ID	M.Title	F.Title	M.Year	F.Year	M.Director	F.Director	Runtime	Genre
1	Fight Club	Fight Club	1999	1999	Fincher	Fincher	-	-
1	Fight Club	Fight Club	1999	1999	-	Fincher	142	-
2	Hunt for Red October	The Hunt for Red October	1990	1990	-	McTiernan	134	Thriller
2	The Hunt for Red October	The Hunt for Red October	1990	1990	McTiernan	McTiernan	-	Thriller
3	The Godfather	-	1972	-	Coppola	-	175	-
4	Alien	Alien	1978	1979	Scott	Cameron	117	SciFi
5	_	Aliens	_	1086	_	Cameron	L	SciFi



Data Fusion with Join Operators

- Use SELECT clause to choose attributes to use in the result
 - does not resolve conflicts, but gives a preference to one data source for each attribute
 - If preferred data source has a null value for an attribute, null is returned

SELECT M.ID, M.Title, F.Year,
F.Director, Runtime, Genre
FROM Movies M FULL OUTER JOIN Films F
ON M.ID=F.ID

ID	M.Title	F.Year	F.Director	Runtime	Genre
1	Fight Club	1999	Fincher	-	-
1	Fight Club	1999	Fincher	142	-
2	Hunt for Red October 🗸	1990	McTiernan	134	Thriller
2	The Hunt for Red October	1990	McTiernan	-	Thriller
3	The Godfather		-	175	-
4	Alien	1979	Cameron 4	117	SciFi
5		1986	Cameron	-	SciFi

- Use of COALESCE function
 - Chooses the first non-null value of all input parameters
 - Avoids nulls from preferred source, but preferred source could be wrong

SELECT M.ID,

COALESCE (M.Title, F.Title),

COALESCE (M.Year, F.Year),

COALESCE (F.Director, M.Director),

Runtime, Genre

FROM Movies M FULL OUTER JOIN Films F

ON M.ID=F.ID

ID	Title	Year	Director	Runtime	Genre
1	Fight Club	1999	Fincher	-	-
1	Fight Club	1999	Fincher	142	-
2	Hunt for Red October	1990	McTiernan	134	Thriller
2	The Hunt for Red October	1990	McTiernan	-	Thriller
3	The Godfather	1972	Coppola	175	-
4	Alien	1978	Cameron 4	117	SciFi
5	Aliens	1986	Cameron	-	SciFi
	Middleware for Heterogenous and				

Middleware for Heterogenous and Distributed Information Systems -WS06/07

© Prof. Dr.-Ing. Stefan Deßloch

125

Data Fusion using Merge

- Merge Operator proposed by [GPZ01]
- Completes tuples from one input relation with data from the other (and vv.)
- Duplicates are removed
- Does not lose conflicting information from the relation that is not preferred, but ... does also not lose wrong information
- Can be interpreted as an SQL representation for multi-valued attributes, maintaining all
 possible values for each of a real world object's properties
- Can be simulated with SQL using COALESCE and the UNION of a LEFT and a RIGHT OUTER join:

SELECT M.ID, COALESCE (M.Title, F.Title),
COALESCE (M.Year, F.Year), COALESCE (
M.Director, F.Director), Runtime, Genre
FROM Movies M LEFT OUTER JOIN Films F
ON M.ID=F.ID
UNION

SELECT M.ID, COALESCE (F.Title, M.Title),
COALESCE (F.Year, M.Year), COALESCE (
F.Director, M.Director), Runtime, Genre
FROM Movies M RIGHT OUTER JOIN Films F
ON M.ID=F.ID

ID	Title	Year	Director	Runtime	Genre
1	Fight Club	1999	Fincher	-	-
1	Fight Club	1999	Fincher	142	-
2	Hunt for Red October 🕏	1990	McTiernan	134	Thriller
2	The Hunt for Red October	1990	McTiernan	-	Thriller
3	The Godfather	1972	Coppola	175	-
4	Alien	1978	Scott	117	SciFi
1	Fight Club	1999	Fincher	-	
1	Fight Club	1999	Fincher	142	-
2	The Hunt for Red October	1990	McTiernan	134	Thriller
2	The Hunt for Red October	1990	McTiernan		Thriller
4	Alien	1979	Cameron 4	117	SciFi
5	Aliens	1986	Cameron	-	SciFi



Verification with Reference Data

- In order to detect individual errors in input data, a verification with reference data can be performed, e.g.
 - Public address directories (telephone books)
- Access to reference data for commercial purposes often limited or expensive
- Some kinds of data can be checked for validity through the use of checksums

127

- Credit cards
- Bank account numbers
- Passport numbers
- Social security numbers



Middleware for Heterogenous and Distributed Information Systems -WS06/07

Data Cleaning - Summary

- Creation of data cleaning mappings requires human interaction
 - Tools can suggest reasonable mappings
- Many errors can not be resolved "in batch"
 - Either we decide for one source, possibly introducing errors and losing correct data
 - Or we do not make a decision and leave conflicting duplicates in the result
- Duplicate detection and resolution introduces uncertainties
- Actual validity of individual tuples cannot reasonably be checked for all kinds of data
 - Only limited availability of reference data for specific application concepts (e.g. addresses)



References (I)

Batini, C.; Lenzerini, M. & Navathe, S.B.: A comparative analysis of methodologies for database schema integration ACM Comput. Surv., ACM Press, 1986, 18, 323-364 [BLN86]

ACM Comput. Surv., ACM Press, 1986, 18, 323-364
Cohen, W.W.; Ravikumar, P. & Fienberg, S.E.: A Comparison of String Distance Metrics for Name-Matching Tasks. IIWeb, 2003, 73-78
Hernandez, M.A. & Stolfo, S.J.: Real-world Data is Dirty: Data Cleansing and The Merge/Purge Problem Data Mining and Knowledge Discovery, 1998, 2, 9-37
Fletcher, G.H.L. & Wyss, C.M.: Relational data mapping in MIQIS SIGMOD 2005, ACM Press, 912-914
Fletcher, G.H.L. & Wyss, C.M.: Data Mapping as Search. [CRF03]

[HeSt98]

[FIWy05]

[FIWy06]

EDBT, 2006, 95-111

Cores, 1. & Dessloch, S.: Towards an Integrated Model for Data, Metadata, and Operations BTW 2007, to appear [GoDe07]

[Goe05b]

BTW 2007, to appear Göres, J.: Towards Dynamic Information Integration First VLDB Workshop on Data Management in Grids (DMG05), Trondheim, 2005, 16-29 Göres, J.: Pattern-based Information Integration in Dynamic Environments 9th International Database Engineering Applications Symposium (IDEAS 2005), 125-134 Greco, S.; Pontieri, L. & Zumpano, E.: Integrating and Managing Conflicting Data PSI '02, Springer-Verlag, 2001, 349-362 [Goe05a]

[GPZ01]

[LeNa07]

[LSS96]

FSI U., Springer-Verlag, 2001, 549-502 Leser, U. 8. Naumann, F.: Informationsintegration dpunkt Verlag, 2007 Lakshmanan, L.V.S.; Sadri, F. & Subramanian, I.N. Vijayaraman, T.M. SchemaSQL: A Language for Interoperability in Relational Multidatabase Systems VLDB 1996, 239-250

129



Middleware for Heterogenous and Distributed Information Systems -WS06/07

References (II)

[LSS01]

Lakshmanan, L.V.S.; Sadri, F. & Subramanian, S.N. SchemaSQL: An extension to SQL for multidatabase interoperability *Database Systems*, 2001, *26*, 476-519

[RaBe01]

Rahm, E. & Bernstein, P.A. A survey of approaches to automatic schema matching VLDB Journal, 2001, 10, 334-350

[RaDo00] Rahm, E. & Do, H.H.

[PoBe03]

Rahm, E. & Do, H.H.
Data Cleaning: Problems and Current Approaches.

IEEE Data Eng. Bull., 2000, 23, 3-13
Pottinger, R. & Bernstein, P.A.
Merging Models Based on Given Correspondences.
VLDB, 2003, 826-873

[MBR01]

[MGR02]

VLUB, 2UU3, 826-873

Madhavan, J.; Bernstein, P.A. & Rahm, E.
Generic Schema Matching with Cupid

The VLDB Journal, 2001, 49-58

Melnik, S.; Garcia-Molina, H. & Rahm, E.
Similarity Flooding: A Versatile Graph Matching Algorithm and Its Application to Schema Matching.

ICDE 2002, 117-128

Miller, R.J.; Haas, L.M. & Hernández Schema Mapping as Query Discovery VLDB 2000, Morgan Kaufmann, 2000, 77-88

[ScSa05] Schmitt, I. & Saake, G.

Schmidt, 1. & Sadke, G.
A comprehensive database schema integration method based on the theory of formal concepts.

Acta Inf., 2005, 41, 475-524

Wyss, C.M. & Robertson, E.L.

[WyRo05]

Relational languages for metadata integration ACM Trans. Database Syst., ACM Press, 2005, 30, 624-660

Wyss, C.M. & Robertson, E.L. A formal characterization of PIVOT/UNPIVOT CIKM 2005, ACM Press, 602-608 [WyRo05b]



[MHH00]

Middleware for Heterogenous and Distributed Information Systems WS06/07

130